

INSTALLATION AND MAINTENANCE MANUAL FOR EXPLOSIONPROOF LUMINAIRE

EXL220



Carefully read the instructions before mounting the luminaire.



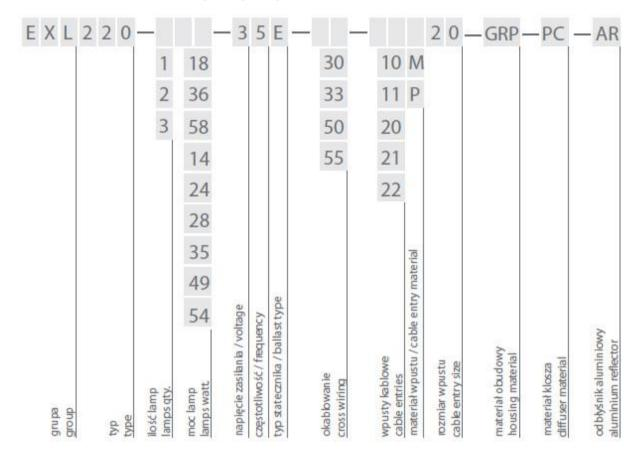
TABLE OF CONTENTS

1.	GENERAL INFORMATION	3
2.	TECHNICAL INFORMATION	4
3.	CONSTRUCTION DESCRIPTION	5
4.	PRELIMINARIES	5
5.	LUMINAIRE MOUNTING	6
6.	ELECTRICAL CONNECTION	6
7.	CONDITIONS OF SAFETY USE	6
8.	LUMINAIRE MAINTENANCE AND SERVICING	
9.	PARTS EXCHANGE	
10.	REPAIRING	
11.	LAMPS EXCHANGE	7
12.		
13.	DISPOSAL OF WASTE EQUIPMENT	8
14.	WARRANTY	8



1. GENERAL INFORMATION

EXL220 luminaires are designed to light indoor and outdoor areas in zone 2 of explosion hazard of gas, vapour, or clouds of flammable liquids mixed with air which belongs to IIA, IIB or IIC explosion group, T1-T5 temperature class. EXL220 luminaires are also suitable to light areas in zone 22 of explosion hazard of dust and flammable fibres mixed with air which self-ignition temperature is higher than 150°C, and the temperature of glowing is higher than 175°C.



TECHNICAL INFORMATION

Typ: EXL220 explosion-proof, nA type, luminaires for zone 2 & 22.

Ex marking:



II 3G Ex nA IIC T5-T4 Gc

II 3D Ext IIIC T60°C-T90°C IP67 Dc

Explosion group: IIA, IIB, IIC

Protection degree: IP66/IP67

Admission wires diameter: 1-2.5mm2

Admission cable diameter: Ø 8-13mm

Voltage: 230V, 0/50-60Hz

Protection class:

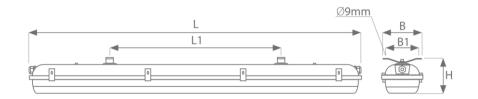
Ambient temperature Ta: -20°C ... +45°C



2. TECHNICAL INFORMATION

Туре	Lamp- holder	Lamp type	Power	Electrical unit	IP	Protection class	Power factor	Ambient temp.	
EXL220-114			1x14W	230V 0,50,60Hz	66/67	I	≥0,95		
EXL220-214	G5	T5	2x14W						
EXL220-314			3x14W						
EXL220-118	G13		1x18W						
EXL220-218		Т8	2x18W						
EXL220-318			3x18W						
EXL220-124		T5	1x24W						
EXL220-224			2x24W						
EXL220-324			3x24W						
EXL220-128			1x28W						
EXL220-228	G5		2x28W						
EXL220-328			3x28W					-20 do +45°C	
EXL220-135			1x35W						
EXL220-235			2x35W						
EXL220-335			3x35W						
EXL220-136			1x36W						
EXL220-236	G13	Т8	2x36W						
EXL220-336			3x36W						
EXL220-149				1x49W					
EXL220-249		T5	2x49W						
EXL220-349	G5		3x49W						
EXL220-154			1x54W						
EXL220-254			2x54W						
EXL220-354			3x54W						
EXL220-158		Т8	1x58W						
EXL220-258	G13		2x58W						
EXL220-358			3x58W						





Туре	L	L1	В	B1	Н
EXL210-x18/14x24	673	450	190	160	134
EXL210-x36/28/54	1283	660			
EXL210-x58/35/49	1583	900			

3. CONSTRUCTION DESCRIPTION

Luminaires are built according to PN-EN 60079-0:2013-03+A11:2014-03, PN-EN 60079-15:2010, PN-EN 60079-31:2011 and common electrical engineering rules. Used solutions and materials, electrical equipment and proper insulating spaces makes that during normal exploitation there is no possibility to occur any sparks, electrostatic charge, dangerous heating or luminaires destruction caused by environment factors.

Luminaires are built as a one chamber equipment. Housing is made of glass-fibre reinforced polyester. Diffuser is made of UV stabilized polycarbonate. Mounting tray, brackets and reflector are made of powder painted galvanized steel. Closing clamps are made of stainless steel.

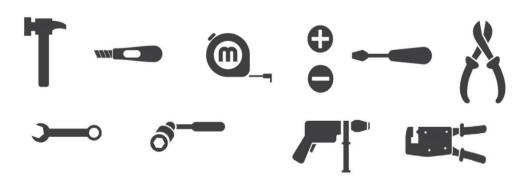
Used lampholder ensures stable and non-sparking connection and exchange of lamps. Used terminals ensures safe and non-sparking connection of inner wires and admission cables.

4. PRELIMINARIES

CONDITIONS OF SAFETY RULES

- Carefully read all the information included in the manual before mounting the luminaires
- General safety must be followed.
- Failure to comply with rules of the installation and use can lead to personal injury or property loses. ATM Lighting sp. z o.o. company takes no responsibility in such cases.
- Failure to comply with rules included in manual results with void of the manufacturer warranty.

NECESSARY TOOLS





5. LUMINAIRE MOUNTING

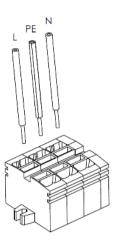
Luminaire is mounted with use of two brackets. It is designed for direct installation on a ceiling or on a wall. Spacing and size of the mounting holes are in point 2.

6. ELECTRICAL CONNECTION

To connect power supply:

- enter the power cable to the housing through the cable entry (gland),
- carefully unisolate the wires (8-10mm), and put them into the connector according to a label inside the luminaire,
- precisely tighten power cable in the gland with two wrench,
- check the effectiveness of grounding.

Power connection:



Remarks:

 Use one wrench to tighten the sealing nut, while using the second wrench to block gland body against rotation, otherwise damage of the sealing can be caused and therefore sealing level will be decreased.

7. CONDITIONS OF SAFETY USE

- Every luminaire must have rating plates with rating data on it. Each luminaire is equipped with this "Installation and maintenance manual", which must be kept by user until the end of exploitation.
- Luminaries are designed for fixed installations only.
- Using luminaire outside the designated operating temperature range is unacceptable and will decrease a lifetime of luminaire and/or damage it. It will also cause a loss of warranty.
- Each luminaire must have a warning sign: "do not open under voltage" on it.
- Admission cables must have 3-wires (with PE wire) and diameter 8-13mm.
- Use power wires with cross section 0.5-1.8mm².
- Maximum cross current I=16A.



The diffuser is made of polycarbonate, so it mustn't be exposed on chemical substances which
may destroy it, especially: oil, acetone, chloride, ethyl, ether. In case of doubts with substances
are in work place of luminaire, which can damage the product, the action of fixing should be
taken.

8. LUMINAIRE MAINTENANCE AND SERVICING

INSPECTION: at least once a month. Inspection is made without opening the luminaire. User must check admission cables condition (insulation damage, cracks, burns etc.). Cables must not have any acute bends. Outside parts of the luminaire must be checked. No cracks or corrosion signs may occur. Bolts used to mount luminaire should be properly tightened, washers mustn't be cracked. Cleanliness of outer surfaces and luminaires surroundings must be checked. Luminaires may not be soiled by paint or grease. Do not allow for dust (dirt) deposition on the luminaire. The readability of rating and warning plates must be checked. Abnormalities found must be fixed.

SERVICE AND MAINTENANCE: at least once a year. Service and maintenance must be made with power supply turned off. User must make inspection steps first. After opening: metal parts painting, condition of inner wiring and its mounting, insulating materials, cable glands gaskets, terminals. Lampholder and the reliability of light source mounted in it must be checked. Abnormalities found must be fixed. Rating and warning plates must be cleaned. Surfaces of insulating materials and covers must be clean.

VERIFICATION OF TECHNICAL CONDITION: at least once for 2 years. Power supply must be switched off. Verification of technical condition must be proceeded outside of Ex zone. Luminaire must be uninstalled. Besides all the examination from inspection, service and maintenance paragraphs electrical examination from the inspection, service and maintenance paragraphs electrical examination must be also made: luminaire current consumption, insulation examination, protective earthing condition. Special attention must be paid to insulating parts condition. No crack or burns may occur.

CLEANING: do not allow for dust (dirt) deposition on the luminaire. Cleaning must be proceeded without use of chemical. Cleaning must be proceeded with use of compressed air and soft cleaning cloth or soft brush. If necessary use water and/or neutral detergent, however without any chemicals, which can damage any part of the luminaire.

9. PARTS EXCHANGE

All parts considered as a spare parts must be ordered at manufacturer of luminaire.

10. REPAIRING

All repairs (excluding lamps exchange) may be made only by manufacturer or authorized repair workshops.

11. LAMPS EXCHANGE

Lamps exchange may be made only by personnel authorized to maintain explosion-proof equipment.



12. TRANSPORT AND CONDITIONS OF STORAGE

During transport luminaires shouldn't be exposed to precipitation or mechanical shock.

Luminaires may be storage only in sheltered warehouses, within +5°C to +35°C temperature range, and relative humidity lower than 75%. No corrosion causing vapors or gases should be present.

13. DISPOSAL OF WASTE EQUIPMENT

User must obey relevant rules and regulations about disposal of wasted equipment valid in their country.

14. WARRANTY

- It is forbidden to use damaged or malfunctioned luminaire.
- It is required to disconnect power supply from the luminaire before any maintenance work.
- All specific information can be found in document "General terms and conditions warranty ATM Lighting sp. z o.o." available at the website www.atmlighting.pl/en/

ADDRESS:

ATM Lighting sp. z o.o.

ul. Budowlanych 31 80-298 Gdańsk

tel: +48 58 347 51 07 fax: +48 58 347 51 08

office@atmlighting.pl